# PRODUCT INFORMATION PACKET

Model No: 213TTDW6030 Catalog No: E758A

General Purpose Motor, 7.50 HP, 3 Ph, 60 Hz, 575 V, 1800 RPM, 213T Frame, DP



Regal and are trademarks of Regal Rexnord Corporation or one of its affiliated companies.

©2022 Regal Rexnord Corporation, All Rights Reserved. MC017097E



Product Information Packet: Model No: 213TTDW6030, Catalog No:E758A General Purpose Motor, 7.50 HP, 3 Ph, 60 Hz, 575 V, 1800 RPM, 213T Frame, DP

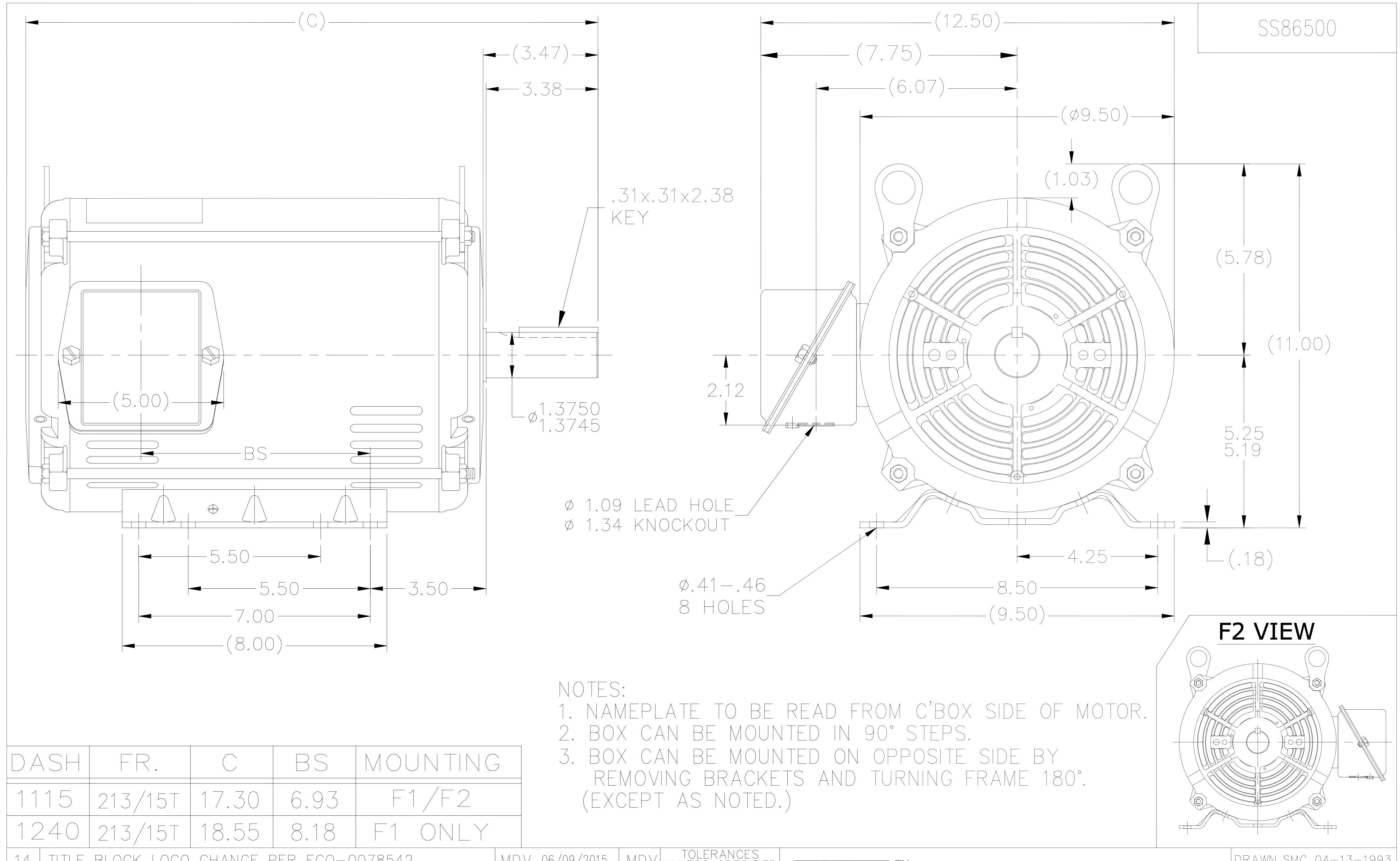
## Nameplate Specifications

Output HP	7.50 Hp	Output KW	5.6 kW	
Frequency	60 Hz	Voltage	575 V	
Current	7.7 A	Speed	1760 rpm	
Service Factor	1.15	Phase	3	
Efficiency	91 %	Power Factor	80	
Duty	Continuous	Insulation Class	F	
Design Code	В	KVA Code	Н	
Frame	213T	Enclosure	Drip Proof	
Thermal Protection	No Protection	Ambient Temperature	40 °C	
Drive End Bearing Size	6307	Opp Drive End Bearing Size	6206	
UL	Recognized	CSA	Υ	
CE	Υ	IP Code	22	
Number of Speeds	1			

## **Technical Specifications**

Electrical Type	Squirrel Cage Induction Run	Starting Method	Across The Line
Poles	4	Rotation	Reversible
Resistance Main	1.18 Ohms	Mounting	Rigid Base
Motor Orientation	Horizontal	Drive End Bearing	Ball
Opp Drive End Bearing	Ball	Frame Material	Rolled Steel
Shaft Type	Т	Overall Length	18.55 in
Frame Length	12.40 in	Shaft Diameter	1.375 in
Shaft Extension	3.47 in	Assembly/Box Mounting	F1/F2 Capable
Connection Drawing	A-EE7300	Outline Drawing	SS86500-1240

This is an uncontrolled document once printed or downloaded and is subject to change without notice. Date Created:09/15/2022



14	TITLE BLOCK LOGO CHANGE PER ECO-0078542	MDV 06/09/2015	MDV	TOLERANCES  UNLESS SPECIFIE			DRAWN SMC	04-13-1993
13	FOR FRAME 11.15 MOUNTING NOTE ADDED	UD 12/13/12	SR	DEC. INCHES		erica, Inc.	CHK MOL	04-04-1993
12	ADDED: F2 VIEW.	KVN 2/10/2009	SVL	L.X ±.1			APPD DRN	04-13-1993
11	UPDATED DRAWING	TJW 04/27/2007		.XX ±.03	TITLE OUTLINE		SCALE	1=4
10	REM'VD. DASH 965 FROM SERIES CN38252	RWR 07-20-2004	ML	.XXX ±.005	210 FR. – BB – TS – DR. PR.		REF	
9	REDRAWN IN AUTOCAD	TAT 06-29-2004	ML	.XXXX ±.0005	MAT'L.		FMF	
NO.	REVISION	BY & DATE	CHK	ANG ±7'30"	FINISH		PREV	
	THIS DRAWING IN DESIGN AND DETAIL IS OUR PROPERTY AND MUST NOT		RFP		CAD FILE ss86500	SIZE DRAWING	NO. PAGE 1	OF 1 REV.
	IN CONNECTION WITH OUR WORK ALL RIGHTS OF DESIGN AND INVENTION THIS IS AN ELECTRONICALLY GENERATED DOCUMENT — DO NOT SCAL		DIST	LB			SS86500	14

3 of 7



#### **CERTIFICATION DATA SHEET**

213TTDW6030 A Model#: WINDING#: K2134182 NONE 6 CONN. DIAGRAM: A-EE7300 ASSEMBLY: F1/F2 CAPABLE

OUTLINE: SS86500-1240

Ν

0

Т

Ε

S

#### **TYPICAL MOTOR PERFORMANCE DATA**

HP	KW	· .	SYN	IC. RPM	F.L. RPM	FRAME	ENCLOS	SURE	KVA	CODE	DESIGN
7 1/2	5.60	)		1800	1760	213T	DP			Н	В
PH	Hz	VOL	LTS	FL AMPS	START TYPE	DUTY	INSL	S.	F	AMB°C	ELEVATION
3	60	57	75	7.7	ACROSS THE	CONTINUOU	F4	1.1	5	40	3300

FULL LOAD EFF: 91	3/4 LOAD EFF: 91	1/2 LOAD EFF: 89.7	GTD. EFF	ELEC. TYPE	NO LOAD AMPS
FULL LOAD PF: 80	3/4 LOAD PF: 75	1/2 LOAD PF: 64.8	89.5	SQ CAGE IND RUN	3.3

S

LINE

F.L. TORQUE LOCKED ROTOR AMPS		L.R. TORQUE	B.D. TORQUE	F.L. RISE°C	
22.5 LB-FT	50.8	51 LB-FT 227	66 LB-FT 293	22	

SOUND PRESSURE @ 3 FT.	SOUND POWER	ROTOR WK^2	MAX. WK^2	SAFE STALL TIME	STARTS /HOUR	APPROX. MOTOR WGT
66 dBA	76 dBA	0.85 LB-FT^2	50 LB-FT^2	20 SEC.	2	125 LBS.

#### \*\*\* SUPPLEMENTAL INFORMATION \*\*\*

DE BRACKET TYPE	ODE BRACKET TYPE	MOUNT TYPE	ORIENTATION	SEVERE DUTY	HAZARDOUS LOCATION	DRIP COVER	SCREENS	PAINT
STANDARD	STANDARD	RIGID	HORIZONTAL	FALSE	NONE	FALSE	NONE	BLUE (ENAMEL)

BEARINGS		GREASE	SHAFT TYPE	SPECIAL DE	SPECIAL ODE	SHAFT	FRAME
DE	OPE					MATERIAL	MATERIAL
BALL	BALL	POLYREX EM	Т	NONE	NONE	AISI 1045 (C-240)	ROLLED STEEL
6307	6206						

	THERMO-PF	ROTECTORS	THERMISTORS	CONTROL	SPACE /n HEATERS	
THERMOSTATS PROTECTORS WDG RTDs		BRG RTDs				
NONE	NOT	NONE	NONE	NONE	FALSE	NONE VOLTS

If Inverter equals NONE, contact factory for further information

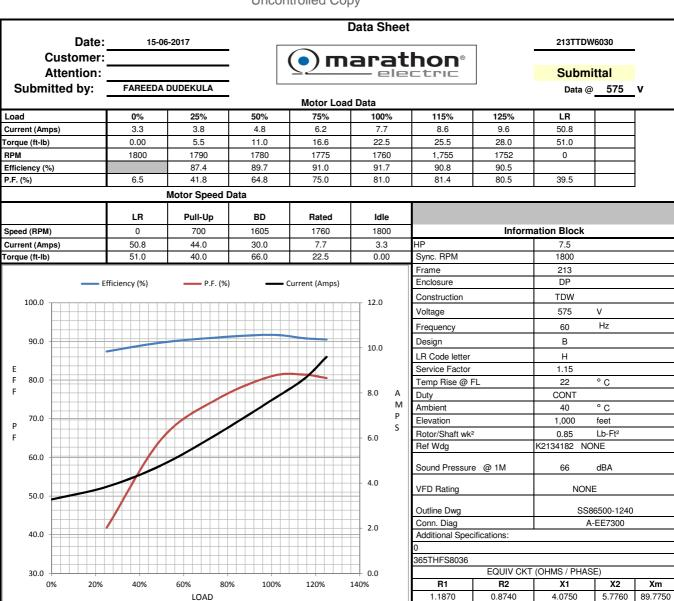
INVERTER TORQUE: NONE INV. HP SPEED RANGE: NONE

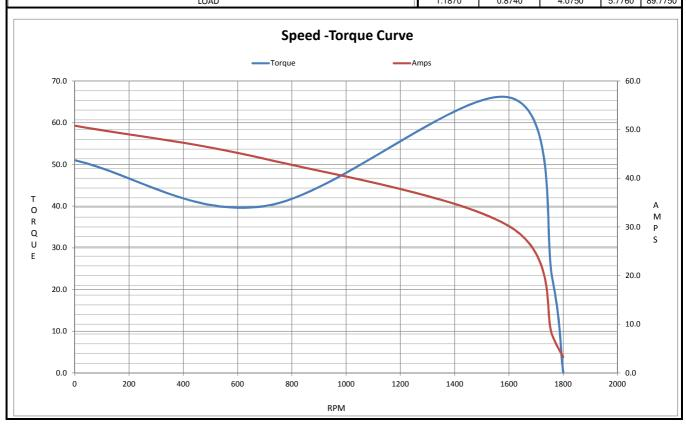
ENCODER: NONE NONE NONE NONE NONE PPR

BRAKE: NONE NONE NONE P/N NONE NONE NONE

NONE FT-LB NONE V NONE Hz

DATE: 06/22/2017 05:01:31 AM FORM 3531 REV.3 02/07/99 \*\* Subject to change without notice.







# **EC Declaration of Conformity**

The undersigned representing the manufacturer:

Regal Beloit America 100 East Randolph St. Wausau, WI 54401 and the authorized representative established within the Community:

Marathon Electric UK 6F Thistleton Road Ind. Estate Market Overton Oakham, Rutland LE15 7PP UK

are committed to providing customers with products that comply with applicable regulations and international protocols to which they are subject, including the requirements of the European Parliament Directive on the Harmonization of the laws relating to electrical equipment designed for use within certain voltage limits (2014/35/EU).

Regal Beloit America declares that the following product(s), to which this declaration relates, are in conformity with the relevant sections of the EC standards listed below.

This statement supersedes any statements previously issued pertaining to the product(s) listed below and is subject to change without notice.

Model No: 213TTDW6030

(Model No. may contain prefix and/or suffix characters)

Catalog No : E758A

Rework No: N/A

### **Directives:**

Low Voltage Directive 2014/35/EU

### Harmonized Standards Used:

EN 60034-1: 2010 (IEC 60034-1: 2010)

Michael A Logsdon

EN 60034-5: 2001/A1:2007 (IEC 60034-5: 2000/A1:2006)

Authorized Representative:

Michael A. Logsdon Vice President, Technology

Created on 09/01/2022

Authorized Representative in the Community:

J. cerse

Julian Clark Marketing Engineer

(€ 22